

ARCHITECTURAL BI-FOLD DOORS


MAX SIZE: 36' WIDE & 20' TALL • HEADER MOUNTED ELECTRIC OPERATOR • NYLON STRAP OPERATED LIFT SYSTEM






ARCHITECTURAL COUNTER-SWING DOORS

MAX SIZE: 12' WIDE & 5' TALL • CONTRACTOR INSTALLED • 24 VOLT ELECTRIC ACTUATOR





ARCHITECTURAL VERTICAL FOUR-FOLD DOORS

MAX SIZE: 16' WIDE & 16' TALL • FAST & SMOOTH OPERATION






ARCHITECTURAL HYDRAULIC DOORS

MAX SIZE: 36' WIDE & 20' TALL • HYDRAULIC CYLINDER LIFT WITH ELECTRIC OVER HYDRAULIC POWER UNIT



MAKE A LASTING IMPRESSION

CUSTOM DESIGNED & MANUFACTURED • INTERIOR & EXTERIOR APPLICATIONS • SMOOTH OPERATION





1021 7TH STREET NE | WEST FARGO, ND 58078 701.277.8836 MIDLANDDOORSOLUTIONS.COM